### **NEMO**

THE ACCENT 2019

## **NEMO**

EVERY DAY NEMO BRINGS INNOVATION.

### THE ACCENT

Appliques Cylindriques

Bird

Crown Royal

Ellisse

Fix

Kepler

Linescapes System

La Roche

Neo

Newton

Nuvola

Olympia

On Lines

Panama Mini battery

Parliament

Titia

Tru

Tubes

Untitled

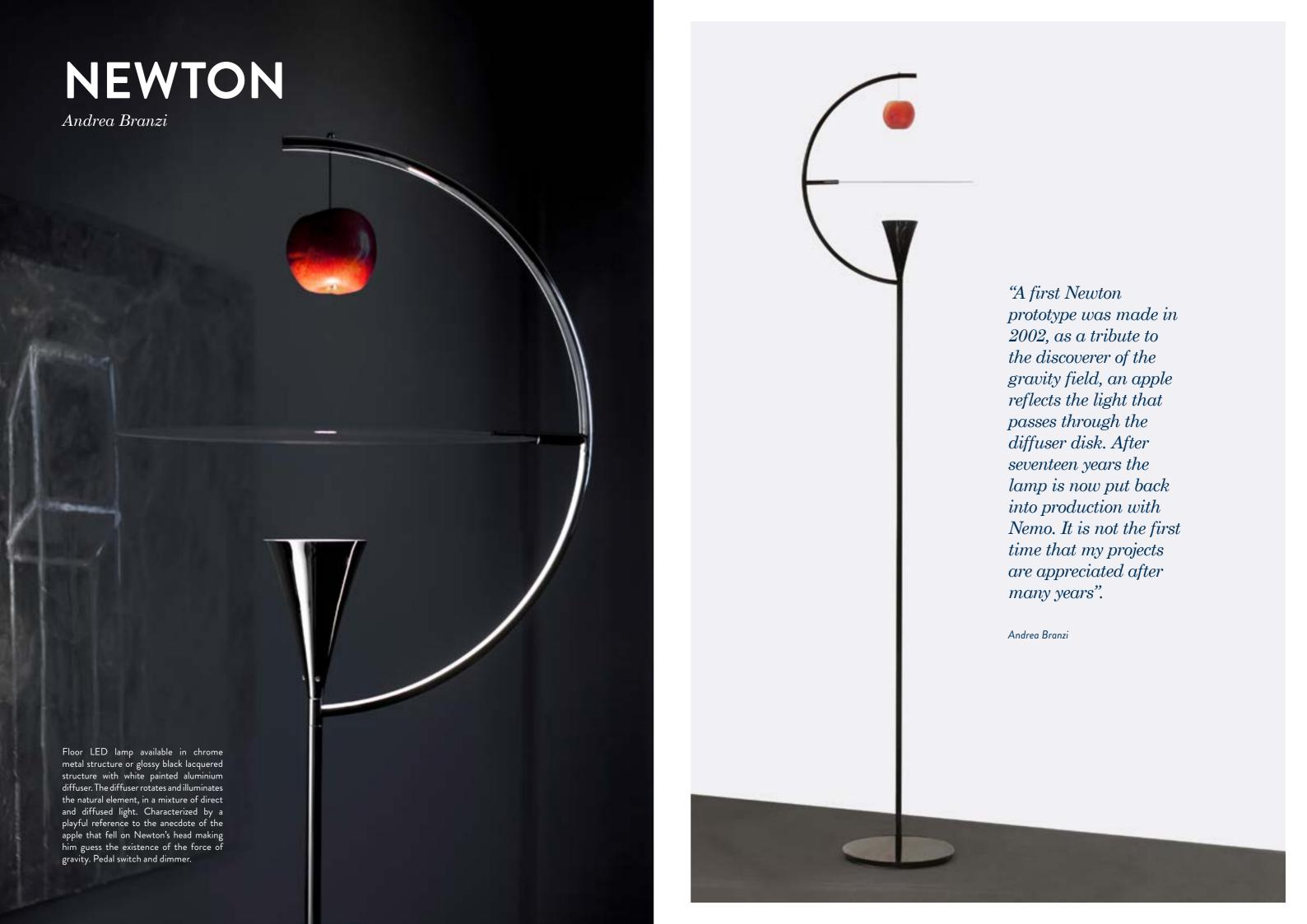


## BIRD Bernhard Osann

"The lamp was born from the bold attempt to overcome the laws of nature. It almost seems as if this succeeded. It balances at the limits of the impossible, like a bird. While the vertical element keeps the balance, the horizontal element emits the light".

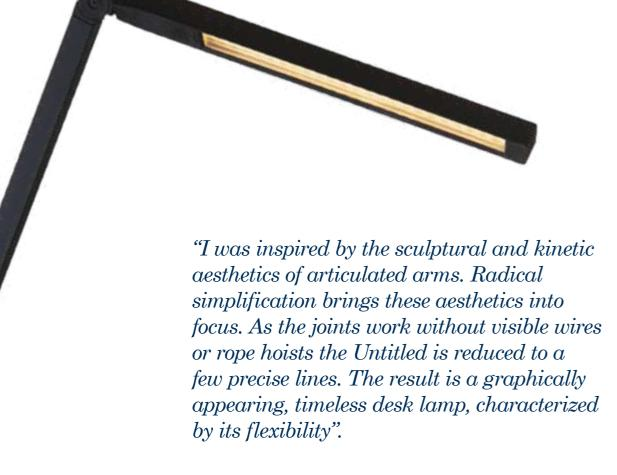
Bernhard Osann

Table LED lamp in extruded aluminium with T-shaped support in polymer filled with glass fibers. Composed of a protruding matt black painted arm where the light source is located and a vertical brass counterweight. The lamp placed freely on the edge of a surface, oscillates and moves but always returns to the horizontal position. The LED module incorporated in the arm rotates around its own axis, making the lamp versatile and providing diffused direct and indirect lighting. Switching on and dimming through a proximity sensor.



### **UNTITLED**

Bernhard Osann



Bernhard Osann

Table LED lamp in extruded matt black painted aluminium with joints for flexible and dynamic positioning of the light. Available in the version with the linear lighting unit in polymer filled with glass fibers that rotates on itself and in the version with cylindrical spot light in aluminium. Dimmer on board located on the lamp stem.







"A simple and precise game. A game of coloured surfaces. On a bright line, everybody images his own skyline and his coloured lights. Blurry, contrasting, pure, rhythm, cold, warm, erotic... Everyone gets lost depending on situations and desires..."

Jean Nouvel

Table LED lamp with aluminium base and methacrylate diffusers. The base is equipped with tracks to freely position the different diffusers to create infinite configurations of light and transparency. Available in two versions, white painted base and colored diffusers and black painted base with neutral and one red diffusers. Dimmable with touch dimmer switch on board.



"If you include the conditions of a room in the design of a floor lamp, you see completely new possibilities: the luminaire can lean against the wall, it does not need a base. At the same time the wall can be used to create pleasant, indirect light. Designing Neo I sought the perfect shape for this interaction".

Bernhard Osann

Led floor lamp version resting on the wall, curved steel structure and lighting unit in matt black painted aluminium. Terminal lighting unit rotates on itself for indirect light. Pedal dimming.





## TITIA Arihiro Miyake

"Titia is a vortex of suspended lights. Why Titia? When I close my eyes thinking of Titia, I see a smiling, happy and free girl whose name is Titia".

Arihiro Miyake

Suspension LED lamp composed of three identical injection-molded modules in thermoplastic polymer and equipped with quick couplings for a practical and quick assembly. With a delicate silhouette, it is available in two matt white and black finishes. Miniaturized and integrated dimmable LED system for excellent luminous efficiency. Dimmable 1-10V.

### APPLIQUES CYLINDRIQUES


Charlotte Perriand, 1930-38



"... after all, design is about responding to the gestures of the human being. Then there is a side even beyond this, which has to do with a sort of harmony with oneself, with one's environment; this kind of awareness affects everything".

Chreviano

Modular LED wall lamp in metal with a cylindrical pivoting shade painted in light blue. Perriand's interest in pivoting screens reflects her observation on human gestures: a simple touch allows to control and direct the lighting beam.



### **TUBES**

 $Charles\ Kalpakian$ 




"Suspended without gravity, enlightened with technology".

Charles Kalpakian

Family of pendant, wall and ceiling lamps, with elements in extruded aluminium. Opal polycarbonate diffusers, for a warm and ambient lighting. Adjustable elements in the wall versions. Available also with dimmer push on the body of the lamp for the Wall 2 version. Ceiling version with a 340° rotation for the ceiling fixed element while the other element is adjustable by 90°.





### LA ROCHE

Le Corbusier 1925


"Space and light and order.

Those are the things that men
need just as much as they need
bread or a place to sleep".





Born from an existing system to illuminate shop windows, the first wall lamp conceived by Le Corbusier for his purist architectures: Villa La Roche and the Pavillon de l'Esprit Nouveau. Matt grey metal, LED lighting source with a glass diffuser shaped on the original incandescent bulb. Nemo re-edited it, bringing it back to its original proportions, lightness, and function, dimmable triac.



### NUVOLA

Mario Bellini



"My 'cloud' designed to illuminate the office (and, why not, the home too) might today be thought of as a prescient allusion to Steve Jobs' vision of the cloud".

Mario Bellini





Family of pendant lamps available also in smaller size. Natural opal polyethylene, in rotational printing. Diffused lighting for a widespread and comfortable output. Wall/ceiling version in the big size.





Wall LED lamp in die-cast aluminium available in different finishes: painted white, black and burnished gold, natural polished and polished glossy gold. Available with double up & down emission or only Up emission with indirect and diffused light. Dimmable triac.

### **OLYMPIA**

Doriana e Massimiliano Fuksas

"UFO Unidentified flying objects, find their own identity through merging into luminous sculptural objects."

Doriana e Massimiliano Fuksas

Wall adjustable lamps with moulded diffuser in sandblasted polycarbonate matt white, for widespread warm lighting. Stem in black painted aluminium, ABS wall stem.


### **ELLISSE**

Federico Palazzari



Ellisse Double Mega, gold painted finishing

Collection of LED suspension lamps in extruded aluminium made in different versions: minor, major, double and the new "oversize" triple, mega and double mega versions, for direct or indirect diffused light. Available in different finishes, matt varnished in white, black and gold, natural brushed and shiny gold anodized. Opal diffuser. Ellisse is realized through a proprietary technology of coupling of the extrusions. The Major vesion is also available for wall and floor applications.





"Primary forms are beautiful forms because they can be clearly appreciated".

le Corbwin®



Le Corbusier designed the lamp Parliament for the Chandigarh Parliament in India. Floor lamp, double adjustable emission, in painted aluminium with diffusers matt black and yellow, matt black and red or white and grey. Whitewash internal diffusers. Stem matt grey.

## TRU Roberto Paoli

"Try to move while looking at the Tru and crossing an observation point. You find that you lose the perception of the vertical element holding the light source and the lamp will look like a very thin object mysteriously lit".

Roberto Paoli

Floor lamp with structure in extruded aluminium, heads and base in die-casted aluminium, diffusers in opal and transparent metacrylate. Structure painted in matt white, matt black, titan grey and gold. The uplight LED source provides an uplight warm and diffused flood, while the back LED creates an indirect ambient lighting. Double dimmable.






"Kepler is the lighting sculpture with many faces. It would be one of the new appearances resulted by the developments of industrial technique and design methods".

Arihiro Miyake

Kepler downlight and Kepler Minor uplight

Family of pendant lamps in powder coated aluminium, in matt white, gold or black. Available in two sizes. Uplight and downlight versions for widespread and comfortable lighting. The endless line is made through a 3-dimensional deformation process of extruded aluminium, designed using the mathematics of Moebius ribbons.





Kepler minor uplight white finishing, Kepler gold



# **CROWN ROYAL**

Jehs+Laub

"Nature, again and again, inspires us to design - like the 'crown', which comes from a snowflake". Pendant chandeliers, with modular structure in die-casted aluminium and sandblasted glass diffusers. Structure in hand polished aluminium, glossy gold or black plated or painted in matt white, matt black or gold. Available a NEMO LED G9 kit. Widespread light. Transparent cable. Red cable on request.

Jehs+Laub



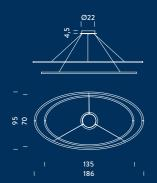




### **CROWN ROYAL**

HALO/LED halopin G9 QT-14 | diffused | 120x2,2W | double, dimmable according to bulb | 110/230V | note cable length 3,5m | LED version with kit G9 LED NEMO

- CRO HWW 5B structure white
- CRO HNW 5B structure black
- CRO HLW 5B structure polished
- CRO HGW 5B structure gold
- CRO HOW 5B structure gold plated CRO HPW 5B structure black plated



### **ELLISSE DOUBLE MEGA**

Linear LED diffused up light (major), diffused downlight (mega) | 90W | 2825+1850lm (real luminous output) | typ cri 85 | dimmable 1-10V | 110/240V |  $note\ {\it cable}\ {\it length}\ 2,5\,{\it m}$ 

### CCT 2700K

- ELP LW2 5A1structure white
- ELP LN2 5A1 structure black
- ELP LO2 5A1 structure gold painted CCT~3000K
- ELP LWW 5A1structure white
- ELP LNW 5A1 structure black
- ELP LOW 5A1 structure gold painted





### **ELLISSE TRIPLE**

Linear LED | diffused up light (up minor), diffused downlight (major/minor) | 90W | 1325+2050+1325lm (real luminous output) typ cri 85 | dimmable 1-10V | 110/240V note cable length 2,5m

### CCT 2700K

- ELP LW2 57 structure white
- ELP LN2 57 structure black
- ELP LL2 57 structure polished aluminium
- ELP LO2 57 structure gold painted
- ELP LGW 57 structure gold polished anodized
- CCT 3000K
- ELP LWW 57 structure white
- ELP LNW 57 structure black
- ELP LLW 57 structure polished aluminium
- ELP LOW 57 structure gold painted



### KEPLER

Linear LED | direct | 65W | 4500lm (real luminous output) | typ cri 85 | dimmable 1-10V | 110/240V  $note\ {\it cable}\ {\it length}\ 2,5\,{\it m}$ 

### CCT 2700K DOWNLIGHT

- KEP LWW 54 structure white KEP LNN 54 structure black
- KEP LOW 54 structure gold
- CCT 3000K DOWNLIGHT
- KEP LWW 52 structure white
- KEP LNN 52 structure black
- KEP LOW 52 structure gold
- CCT~2700K~UPLIGHT
- KEP LWW 53 structure white
- KEP LNN 53 structure black
- KEP LOW 53 structure gold CCT 3000K UPLIGHT
- KEP LWW 51 structure white
- KEP LNN 51 structure black ■ KEP LOW 51 structure gold

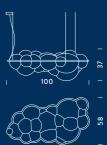


### **KEPLER MINOR**

Linear LED | indirect | 77W | 4000lm (real luminous output) | typ cri 85 | dimmable 1-10V | 110/240V note cable length 2,5m

### CCT 2700K DOWNLIGHT

- KEM LWW 54 structure white
- KEM LNN 54 structure black
- KEM LOW 54 structure gold CCT 3000K DOWNLIGHT
- KEM LWW 52 structure white
- KEM LNN 52 structure black ■ KEM LOW 52 structure gold
- CCT 2700K UPLIGHT
- KEM LWW 53 structure white
- KEM LNN 53 structure black KEM LOW 53 structure gold
- CCT 3000K UPLIGHT
- KEM LWW 51 structure white
- KEM LNN 51 structure black KEM LOW 51 structure gold



### **NUVOLA MINOR**

Linear LED | diffused | 88W | CCT 2700K | 8000lm (real luminous output) | typ cri 85 | dimmable 1-10V | 110/240V | note cable length 2,5m

NUM LWW 51 structure white

### **FLOOR**



Linear LED | 90W | diffused | CCT 2700K | 3850lm (real luminous output) | typ cri 85 | dimmable 1-10V | 110/240V | note cable length 3m

TIT LWW 51 structure white TIT LNN 51 structure black



### TUBES 3

LED board | 3x5,5W | CCT 2700K | 3x120lm (real luminous output) | typ cri 80 | dimmable TRIAC | 230V note cable length 3m, also available in 120V

TTB LWW 51 structure white/white ■ TTB LWC 52 structure white/copper TTB LNW 52 structure black/black TTB LWL 52 structure beige/champagne



### NEO

LED Linear | 8,5W | CCT 2700K | 540lm (real luminous output) typ cri 90 | dimmer on cable | 110/240V | note cable length 5m

NEO LNN 21 BLACK



### NEWTON

LED board | 16W | CCT 2700K | 1150Im (real luminous output) | typ cri 85 | dimmable on cable | 110/240V note cable length 5m

NEW LNW 21 structure black Idiffuser white NEW LHW 21  $structure\ {\sf chrome} {\it ldiffuser}\ {\sf white}$ 



### PARLIAMENT

HALO/LED E27, A60 | double, direct+indirect | 2x52W | dimmable according to bulb | 230V note cable length 2,7m, dimmer on cable

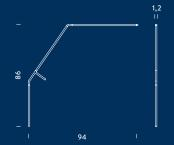
PAR EDW 21 structure whitewash/grey PAR ENG 21 structure black/yellow PAR ENR 21 structure black/red



Linear LED+LED board | up+back, indirect | 41+16W | typ cri 83 | 2125+1420lm (real luminous output) | double dimming, push on board | 110/240V note cable length 3,3m

### CCT 2700K

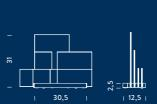
- TRU LWW 25 structure white
- TRU LNN 25 structure black
- TRU LDD 25 structure titan grey
- TRU LGG 25 structure gold painted
- CCT~3000K
- TRU LWW 24 structure white TRU LNN 24 structure black
- TRU LDD 24 structure titan grey
- TRU LGG 24 structure gold painted



### BIRD

LED Linear  $\mid$  diffused  $\mid$  10W  $\mid$  715lm (real luminous output)  $\mid$  typ cri 85  $\mid$  CCT 2700K  $\mid$  dimmable on board  $\mid$  110/240V note cable length 2m

BIR LNO 11 structure black



### ON LINES

LED board | diffused | 15W | CCT 2700K |
1700lm (real luminous output) | typ cri 85 |
dimmable on board | 110/240V
note cable length 2m

ONL LWW 11
structure white/diffuser colored

ONL LNW 11

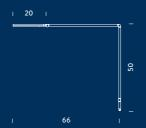
structure black/diffuser neutral + red



### MINI PANAMA BATTERY

LED board | down, diffused | 3,5W | CCT 2700K | 250lm (real luminous output) | typ cri 83 | dimmable | 110/240V | note rechargeable / 6 hours battery life, 10 hours charge time, cable length 1,2m

PNM LWW 12 structure white textured
PNM LXX 12 structure coal black



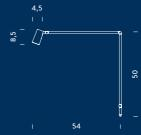
### UNTITLED LINEAR

Linear LED |7W| 483Im (real luminous output) | typ cri 90 | dimmable on board |24V DC | 110/240V note cable length 2m

CCT 2700K

UNT LNN 11 structure black CCT 3000K

UNT LNN 13 structure black



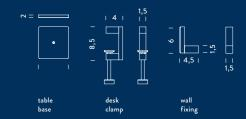
### UNTITLED SPOT

LED Spot | 8W | 550lm (real luminous output) |
typ cri 90 | dimmable on board | 110/240V
note cable length 2m

CCT 2700K

UNT LNN 12 structure black CCT 3000K

UNT LNN 14 structure black



### ACCESSORIES

TABLE BASE

UNT BAN 11 structure black
DESK CLAMP

UNT ATN 11 structure black

WALL FIXING

UNT ATN 31 structure black

WALL



### APPLIQUE CYLINDRIQUE PETITE

E14 QT-DE | indirect orientable | dimmable according to bulb | 40W | 230V note orientable

CYL ENB 31 structure anthracite grey/lightblue







### APPLIQUE CYLINDRIQUE LONGUE

E14 QT-DE | indirect orientable | dimmable, according to bulb | 2x40W | 230V note orientable

CYL ENB 32 structure anthracite grey/lightblue

### \_ \_\_\_\_

### FIX UP

LED board | 6W | 380lm (real luminous output) | typ cri 85 | CCT 2700K | dimmable TRIAC | 230V note available also in 120V

- FIM LWW 32 structure white
- FIM LNW 32 structure black
- FIM LLW 32 structure polishedFIM LOW 32 structure gold polished
- FIM LGW 32 structure gold burnished



### FIX UP&DOWN

LED board | 2x6W | 2x380lm (real luminous output) | typ cri 85 | CCT 2700K | dimmable TRIAC | 230V

 $note\ {\it double}\ {\it emission},$  available also in 120V

- FIM LWW 31 structure white
- FIM LNW 31 structure black
- FIM LLW 31 structure polished
  FIM LOW 31 structure gold polished
- FIM LGW 31 structure gold burnished



### LA ROCHE

LED board | diffused | 18W | CCT 2700K |
1650Im (real luminous output) | typ cri 83 |
dimmable, TRIAC | 230V
note available also in 120V

ROC LDW 31 structure matt grey RAL7046



### OLYMPIA

LED board | diffused | 13W | CCT 2700K | 950lm (real luminous output) | typ cri 85 | dimmable IGBT | 230V

OLY LNN 33 structure black

ART DIRECTION

Valentina Folli

GRAPHIC DESIGN

Studio Valentina Folli

PHOTOS

Andrea Basile
Cube Photo Production
Andrea Fongo
Peggy Kirchenkamp
Olivier Martin-Gambier
Muratet

HYSTORICAL MATERIAL

Ocular Lab

Fondation Le Corbusier Archives Charlotte Perriand Fondazione Franco Albini Fondazione Vico Magistretti Kazuhide Takahama Archives Gabriele Basilico archives

SPECIAL THANKS

Cappellini

Cassina

Molteni

**B&B** Italia

Alias

Danese

Minotti

Poliform

Lema

Frette

Hotel Bellariva

PRINT

Arti Grafiche Meroni

NEMO products are designed and  $manufactured\ in\ compliance\ with\ EN$ 60598-1 norms. Dimensions are indicated in centimetres. Luminaires are normally supplied without light sources, except when otherwise indicated. Products with anodized finishes could show different colour shades due to the industrial galvanic process. Shades have to be considered as aesthetic elements of the product. Polishing process is hand-made. Shades are therefore due to this manual process. Dimensions of products made with deformations of extrusions could be subject to changes of  $\pm 1cm$ . As blown glass is produced by traditional craft techniques, its thickness, colour and finish are subject to variations, a feature that makes each piece unique. NEMO reserves the right to make any technical or formal alterations to its products without giving prior notice, especially for LED sources. Information concerning luminous flux/power consumption are expressed in real values. Effective data are indicated in the technical sheets available on the website. Warranty Conditions are indicated in a tag attached to each luminaire. When a certain lamp is  $supplied \ with \ the \ bulb, \ the \ same \ shall \ be$ seen as a pure service to the customer. The cost of the bulb is not included in the price of  $the\ product\ and\ therefore\ NEMO\ shall\ not$ be held responsible for any replacement in case of malfunctioning of the bulb. In case of discrepancy between the information contained in the printed materials and the website, this latter shall prevail.

This document is a synthesis of Nemo's general catalogue 2019, therefore the products displayed are a selection and might not be available in certain markets or could present technical differences to the one listed.

For more detailed and up to date information please refer to:

NEMOLIGHTING.COM NEMOLIGHTING.FR NEMOLIGHTING.COM/US/